



Zesty, sweet and loaded with nutrients and anti-inflammatory agents, this is my favourite workout drink. The coconut water replenishes electrolytes and the chia ups stamina and endurance. If your mix is frothy, don't be alarmed - the blended-pineapple suds settle with chilling.

## glowing green chia

SERVES 2

240 ml (81/2 fl oz) raw coconut water or filtered

44 g (1½ oz) baby spinach

1 English cucumber, roughly chopped (do not peel)

320 g (11 1/2 oz) ripe fresh pineapple, diced

11/2 tsp finely grated lime zest, plus extra to taste

2 tbsp fresh lime juice, plus extra to taste

1/8 tsp ground turmeric

Pinch of natural salt (see page 139)

Alcohol-free liquid stevia (optional)

1 tbsp chia seeds (black or white), plus extra to taste

#### optional boosters

1 tbsp plain liquid chlorophyll

1 tbsp pure aloe vera juice

1 tsp wheatgrass powder (see page 171)

Throw all of the ingredients except the chia seeds, but including the boosters, into your blender and blast on high for 30-60 seconds until the ingredients are completely pulverized. Strain with a filtration bag, nut milk bag or fine-mesh sieve, and then whisk in the chia seeds. Transfer to a jar, seal tightly and chill in the fridge for 30-60 minutes. Enjoy cold.

#### NUTRITIONAL FACTS (PER SERVING)


calories 134 kcal | fat 1.9 g | saturated fat 0.2 g | sodium 174.4 mg | carbs 30.8 g | fibre 5.3 g | sugars 18.7 g | protein 3.4 g | calcium 104.6 mg | iron 2 mg

8 energy

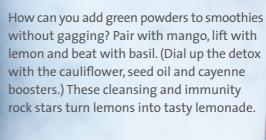












it's so easy being green

SERVES 2

480 ml (17 fl oz) raw coconut water or filtered water

1 tsp finely grated lemon zest, plus extra to taste

4 tbsp fresh lemon juice, plus extra to taste

25 g (1 oz) curly green kale leaves, torn (1 or 2 large leaves with stalk removed, ripped into small pieces)

25 g (1 oz) basil leaves, plus extra to taste

1 tsp wheatgrass powder (see page 171)

1 tsp chlorella (see page 39)

1/2 tsp probiotic powder (see page 154, optional)

480 g (17 oz) frozen mango chunks

#### optional boosters

30 g (1 oz) frozen raw cauliflower florets

1 tbsp flaxseed oil or chia seed oil

Pinch of cayenne pepper

Throw all of the ingredients into your blender, including the boosters, and blast on high for 30-60 seconds until smooth and creamy. Tweak the lemon zest, lemon juice and basil to taste.

#### **NUTRITIONAL FACTS (PER SERVING)**

calories 211 kcal | fat 1.8 g | saturated fat 0.7 g | sodium 260 mg | carbs 48.7 g | fibre 7.3 g | sugars 40.1 g | protein 5.6 g | calcium 126.2 mg | iron 4.8 mg

detox 41



These baked beauties are scrumptious and are baked instead of deep-fried. Serve in wraps, buffet style, with assorted add-ins and toppings, or just go with gobs of the tahini sauce (which offers health-promoting fat). These are best enjoyed right after they're made, since they dry out if stored.

### no-fry falafels

SERVES 4; MAKES 20 BALLS, 245 ML (81/2 FL OZ) SAUCE

#### falafels

260 g (9 oz) cooked chickpeas or 1 (425 g/15 oz) can, rinsed and drained

25 g (1 oz) finely chopped flatleaf parsley leaves

50 g (13/4 oz) red onion, diced

20 g (3/4 oz) salad onion (white and green parts), finely chopped

1 tbsp finely chopped garlic (about 3 cloves)

1 tbsp fresh lemon juice, plus extra to taste

2 tbsp chickpea flour

1 tsp ground cumin

3/4 tsp natural salt (see page 139), plus extra to taste

1/2 tsp ground coriander

1/4 tsp apple cider vinegar

1/4 tsp Bragg Liquid Aminos, gluten-free soy sauce or tamari

1/8 tsp freshly ground black

Pinch of cayenne pepper, plus extra to taste

1 tbsp extra virgin olive oil

#### tahini sauce

80 ml (3 fl oz) filtered water

4 tbsp fresh lemon juice, plus extra to taste

120 g (4½ oz) hulled tahini

1 tsp finely chopped garlic (about 1 clove), plus extra to taste

1/4 tsp natural salt (see page 139), plus extra to taste

Pinch of freshly ground black pepper, plus extra to taste

1-2 hearts romaine lettuce, with leaves pulled apart

180 g (6 oz) tomato, deseeded and diced

150 g (51/2 oz) Persian or English cucumber, deseeded and diced

160 g (53/4 oz) gherkins, diced

37 g (11/4 oz) red onion, diced

8 g (1/4 oz) finely chopped dill

8 g (1/4 oz) finely chopped mint

#### optional boosters

2 tsp deseeded and finely chopped green chilli, plus extra to taste

1/8 tsp ground turmeric


2 tbsp finely chopped coriander

To make the falafels, throw all of the falafel ingredients, except the olive oil but including the chilli and turmeric boosters, into a food processor and pulse for about 30 seconds until well combined. Tweak the lemon juice, salt, cayenne and chilli to taste. Transfer the mixture to a bowl and bring it together with your hands.

Line a baking sheet with kitchen paper (to absorb excess moisture). Using a 1 tablespoon measuring spoon, scoop out portions of the falafel mix and roll them between your hands to form balls. Place on the prepared baking sheet and transfer to the fridge to firm up for about 30 minutes.

To make the tahini sauce, throw those ingredients, including the coriander booster, into your blender and blast on high for 20-30 seconds until smooth and creamy. You may need to stop the machine and scrape down the sides of the container, and you may need to add

114 fabulous fats





#### NEW TITLE INFORMATION



#### 19 January 2017

£16.99 9781911127208 Paperback 241 x 191 mm 224 pages

BICs: WBH - Health & wholefood cookery WBF - Quick & easy cooking WBS - Cooking with specific gadgets

### Jacqui Small LLP

74-77 White Lion Street
London N1 9PF
Phone:02072849300 Fax:02074850490
sales@aurumpress.co.uk
www.jacquismallpub.com
An imprint of Quarto Publishing Group
UK

#### THE PERFECT BLEND

# BLENDER RECIPES TO BOOST IMMUNITY AND DETOX THE BODY FOR A VIBRANT AND HEALTHY LIFE

#### **By Tess Masters**

The Perfect Blend functions not only as a cookbook, but also as a guide for how to lead a more vibrant and healthy life. Blogging powerhouse Tess Masters separates her recipes into 12 chapters driven by specific health goals and current trends, including increased energy, protein boosts, anti-inflammation, and probiotic promotion.

Far from simply featuring smoothies or pureed food to be sipped, glugged or scooped up in a spoon, Tess favours recipes that incorporate a blended component, such as appetisers and snacks, quick and easy salads and main meals, as well as staples such as dips, sauces and condiments that can be used to transform foods from bland to brilliant. Tess's versatile and far-reaching collection of recipes includes everything from Greedy Green Curry, Satay Skewers and Tuna Swooner to Classic Cheesecake, Sweet Potato Dip and Thai Smoothies, demonstrating that a quick and healthy dish is only a blend away.

In our increasingly time-constrained lives, the blender makes healthy fast food possible. Tess's playful, easy-to-follow recipes cater to the everyday needs of those who seem to be forever on the go, but who don't want to compromise on nutrition and flavour. All you need is a blender and a sense of adventure, so dust off your machine and get ready to discover your own perfect blend.

### **Key Points:**

- The Perfect Blend offers 100 crowd-pleasing, blender incorporated, vegan and gluten-free recipes that are carefully crafted to boost immunity, detox the body, and much more
- Tess's enormously popular blog, The Blender Girl, attracts over 650,000 monthly visitors, 10% of which coming from the UK, as well as having nearly 35,000 UK Facebook followers
- Includes an informative and easy-to-follow guide to the unique health properties of each recipe's ingredients, tips for creating your personal blending pantry, and supplementary nutritional boosters for each recipe.
- Having recently signed with KitchenAid, Tess will be in the UK to promote upcoming blenders in 2017 and 2018, as well as being in preliminary talks for a British TV campaign.

#### **Author Information**

Australian-born **TESS MASTERS** is a writer, actor, voiceover artist, self-professed blendaholic, and author of *The Blender Girl* cookbook and *The Blender Girl Smoothies*. Now residing in California, Tess collaborates with leading food, culinary and lifestyle brand, including features on her healthy fast food in *Los Angeles Times, Washington Post, InStyle, Real Simple, Thrive, Vegetarian Times, Living Without, Allergic Living* and *New Idea*; and online for *Today, Prevention, Shape, Glamour, Food Network, Parents*, and *Chow.* In high demand as a spokesperson, presenter, and recipe developer, Tess is the global spokesperson for KitchenAid blenders, spokesperson for Suncoast Gold Macadamia Milk, ambassador for Massel bouillon and broth, ambassador for Temple Turmeric, and maintains on-going partnerships with several other brands.